# Recharge Your HSE Prep with Free Resources

2024



# In this session, we will ....

- Educators and Admins section of GED.com
  - Educators Tab
    - Free Classroom Materials
    - Teaching Resources
    - Professional Development
- Student Accounts Score Report/Study Guide
- High-level Overview of GED Manager and Prep Connect
- Answer Your Questions































# GED.com

#### click on "Educators & Admins"





News

# Easy access to

# **GED Program Overview**



#### **GED Conference**

We're excited to announce the 2024 GED Annual Conference in California from July 24-26. Sign up now while the early bird price is still valid.

Register Today



#### Why GED?

For more than 75 years, the GED has been a path to a better future for millions, the only high school equivalency program with proven outcomes and accepted by virtually all U.S. colleges and employers.

Learn More



#### College Readiness

GED students who attain scores on any subject within the College Ready or College Ready + Credit score levels may be eligible for college credit or certain exemptions.

View GED College Ready Details







# **Educators**

« Back to GED Home

2 Search

English - US V

**GED Manager** 



**GED Overview** 

Educators

Student Programs

Administrators

Corrections

Accommodations

News

Teaching the GED® Test

Free Classroom Materials

**Teaching Resources** 

**Professional Development** 

**Prep Products** 

**Adult Education Program Toolkit** 

GED Direct™

GED Manager™

GED TestPrepped™ Coaching Program Course



# Free Classroom Materials

We've developed a wealth of free resources to help your students pass the GED® test. Whether you are looking for tutorials, reference sheets, scoring tools, or videos to use in the classroom, you'll find it here.

Learn More

## Teaching Resources

Use these resources to guide your GED instruction. You can get detailed information on the skills students need to demonstrate to pass, what is being assessed in each content area, and more.

Learn More



# Professional Development

No matter what your level of experience, we offer webinars and other training to help you keep your skills and knowledge current.

Learn More

# Teaching the GED Test

Free Classroom Materials
Teaching Resources





# Free Classroom Materials

Tutorials
Preview the Test
Reference Sheets
Extended Response Tools and Practice
In Session Educator Newsletter





# Free Classroom Materials

We've developed a wealth of free resources to help your students pass the GED® test. Whether you are looking for tutorials, reference sheets, scoring tools, or videos to use in the classroom, you'll find it here.

Learn More



GED Overview

Educators

Student Programs

Administrators

Corrections

Accommodations

News

Teaching the GED<sup>®</sup> Test

Free Classroom Materials

**Teaching Resources** 

**Professional Development** 

**Prep Products** 

**Adult Education Program Toolkit** 

**GED Direct™** 

GED Manager™

GED TestPrepped™ Coaching Program Course



## Free Classroom Materials

We've developed a wealth of free resources to help your students pass the GED® test. Whether you are looking for tutorials, reference sheets, scoring tools, or videos to use in the classroom, you'll find it here.

Learn More

### Teaching Resources

Use these resources to guide your GED instruction. You can get detailed information on the skills students need to demonstrate to pass, what is being assessed in each content area, and more.

Learn More



# Professional Development

No matter what your level of experience, we offer webinars and other training to help you keep your skills and knowledge current.

Learn More



# **Free Classroom Materials**

#### **Tutorials**

Students should practice with these tutorials so they learn about various question types and become familiar with how the test and calculator work. The tutorials work best on a computer (not a smartphone or tablet).

#### Computer-Based Test Tutorial

View Now

View Now - In Spanish

#### Calculator Tutorial

View Now

View Now - In Spanish

# Please use these!

#### Preview the Test

Use the Free Practice Test, which is about one-fourth the length of the actual test, to give your students a preview of the GED® test. It works best on a computer (not a smartphone or tablet). The Study Guides explain the skills that are covered in each subject, and include sample questions.



#### **Free Practice Test**

View All Sample Tests





# **Reference Sheets**

#### **Reference Sheets**

Many of these resources are available to your students in the testing center on test day. Review these with your students so there are no surprises on test day.

#### English

Calculator Reference Sheet

Mathematics Formula Sheet

Extended Response Answer Guidelines

#### Spanish

Calculator Reference Sheet - Spanish

Mathematics Formula Sheet - Spanish

Extended Response Answer Guidelines - Spanish

Students can change what the test looks like on their computer screen to make it easier to read. Download these guides to learn more about changing the on-screen color of the test, the test size of the test, and how to highlight text on the test.



# Reference Sheets & Extended Response tools

### **Extended Response Tools and Practice**

Use these resources to improve your students' written responses. The scoring tools help you evaluate and provide feedback to students about their RLA GED Ready® written response.

#### English

Extended Response Quick Tips

Extended Response Scoring Tools

Extended Response Classroom Practice

Extended Response Classroom Poster

#### Spanish

Extended Response Quick Tips - Spanish

Extended Response Scoring Tools - Spanish

Extended Response Classroom Practice - Spanish

Explanation of AE Symbol Tool For Spanish Writing



# **Extended Response Scoring Tool**

### **Extended Response Scoring Tool**

The GED Ready® Practice Test for language arts gives students a chance to practice their writing skills by completing an Extended Response (ER) question. This tool is designed to help you score and provide meaningful feedback to your students about their written response, located in their GED Ready Score Report.

Although this tool is complementary to the GED Ready Practice Test, it can be used with other practice questions in your classroom!

How to use this tool		
This tool guides you in scoring your student's Extended Response based on three traits and provides feedback in a printable report.		
1. Download the prompts and passages used in the GEDReady. As you read your student's response, you should be able to determine which one they were given.		
2. Enter your student's name and test date (or date of response) to personalize their report.		
3. For each trait, read your student's response and select the skill descriptors that best describe the response (you will read the response at least three times).		
4. View the feedback report and print it to review with your student.		
Candidate Name: Liz Candidate Test Date: 10/19/2023		
START SCORING		



# Sample of Trait 1

#### Click the "radio button" next to the most appropriate score, continue until all traits are scored

#### Trait 1: Creation of Arguments and Use of Evidence

Read your student's response, then choose the skill descriptor in each row that best describes their response.

Generates text-based argument(s) and establishes a purpose that is connected to the prompt		
Score 0	Score 1	Score 2
No clearly-stated claims or not applicable	At least one clearly-stated or strongly implied claim	Explicit and clearly stated claim or claims
Attempted claims are vague and/or illogical and/or not text-based or not applicable	<ul> <li>At least one claim is logical and text-based- Additional claims may be fied to the larger issue rather being based on a close reading of the text</li> </ul>	Claims are logical and based on a close reading of the text
Attempted claims are vague and/or do not support an overall stance or not applicable	<ul> <li>Implied or clearly-stated claims may support an overall stance, but the stance may be vague, unclear, or inconsistent</li> </ul>	Explicit claims support a clear and consistent stance
Attempted claims are vague and/or lack explanation such that the criteria for analyzing the issue or evaluating the argument is unclear or not applicable	<ul> <li>At least one claim is explained such that the criteria for analyzing the issue or evaluating the argument is evident</li> </ul>	Claims are explained such that the criteria for analyzing the issue or evaluating the argument are evident
Stance lacks connection to the writing task or severely deviates from it or not applicable	Stance is connected to the writing task, though the response may occasionally wander off purpose	Stance is well-connected to the writing task and the response remains focused throughout
Uses few or no pieces of evidence directly from the source text or not applicable	Uses some evidence from the source text	Uses multiple pieces of specific evidence from the source text
Includes off-topic information or is loosely connected to the source text or not applicable	Include some on-topic information not drawn from the source text	Most evidence used is drawn directly from the source text (although additional evidence may be drawn from outside knowledge of the topic)
Evidence from the source text does not support the student's claims and stance or not applicable	Evidence from the source text generally supports the student's claims and stance	Evidence from the source text is relevant and supports the student's claims and stance
Student copies text direcity from the source text with little or no commentary given or not applicable	<ul> <li>Student provides commentary on the evidence chosen, but commentary is general, vague or weakly tied to the argument</li> </ul>	Student provides commentary on most pieces of evidence cited, and commentary generally supports the stance

#### (Enlarged view)

Score 1	Score 2
At least one clearly-stated or strongly implied claim	Explicit and clearly stated claim or claims



#### **Extended Response Report**

PRINT

Liz Candidate Score: 0/6

Test date: 10/19/2023

Trait 1: Creation of Arguments and Use of Evidence

O/2

At least one clearly-stated or strongly implied claim

At least one claim is logical and text-based- Additional claims may be tied to the larger issue rather being based on a close reading of the text implied or clearly-stated claims may support an overall stance, but the stance may be vague, unclear, or inconsistent

At least one claim is explained such that the criteria for analyzing the issue or evaluating the argument is evident

Stance lacks connection to the writing task or severely deviates from it or not applicable

Uses few or no pieces of evidence directly from the source text or not applicable

Includes off-topic information or is loosely connected to the source text or not applicable

Evidence from the source text generally supports the student's claims and stance

Student copies text directly from the source text with little or no commentary given or not applicable

Response minimally analyzes or does not analyze the issue described in the source texts or not applicable

Response does not evaluate the argumentation developed in the source texts or not applicable

Once traits are scored, you will see the results. These can be printed.

#### (Enlarged view)

#### **Trait 3: Clarity and Command of Standard English Conventions**

Response demonstrates minimal or no understanding of the arguments in the source texts or not applicable

0/2

- Some sentence structures may be frequently repeated, but the response still demonstrates some sentence structure variety
  - May contain multiple significant errors in subordination, coordination, and parallelism



# **Extended Response Videos**

Available for educators here:

<u>https://ged.com/educators\_admins/teaching/classroom\_materials/</u>, scroll down to "Extended Response Videos"

Extended Response Videos

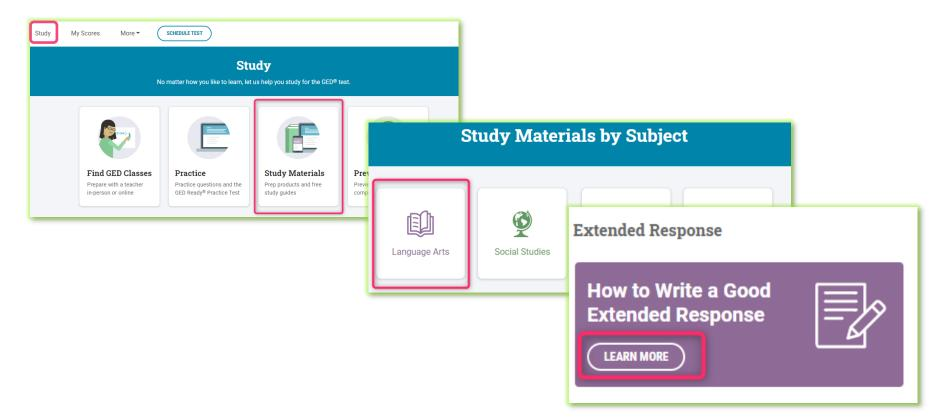
Watch this 8-episode series with your students to take a deeper dive into the skills and expectations that will help students excel on their



- Available at: <u>www.newreaderspress.com/writing-for-the-ged-test</u>
- Or contact New Readers Press for DVDs that can be sent to your facility:
  - <u>tlipke@proliteracy.org</u> (Videos are FREE)

# Side Note: Where to find the videos on a student account

 Available on GED.com in each student's account under the "Study" tab, Click on "Language Arts", scroll down to "Extended Response", click on "Learn More" under "How to Write a Good Extended Response"



# Teaching Resources

Educator Guides
Skills Students Need to Pass
High Impact Indicators
How-to-Guides for Supporting
Students
Assessment Guide

In Session Educator Newsletter





# Teaching Resources

Use these resources to guide your GED instruction. You can get detailed information on the skills students need to demonstrate to pass, what is being assessed in each content area, and more.

Learn More

# **Teaching Resources**

« Back to GED Home

2 Search

English - US V

**GED Manager** 



GED Overview

Educators

Student Programs

Administrators

Corrections

Accommodations

News

Teaching the GED® Test

Free Classroom Materials

**Teaching Resources** 

**Professional Development** 

Prep Products

**Adult Education Program Toolkit** 

**GED Direct™** 

GED Manager™

GED TestPrepped™ Coaching Program Course



## Free Classroom Materials

We've developed a wealth of free resources to help your students pass the GED® test. Whether you are looking for tutorials, reference sheets, scoring tools, or videos to use in the classroom, you'll find it here.

Learn More

## Teaching Resources

Use these resources to guide your GED instruction. You can get detailed information on the skills students need to demonstrate to pass, what is being assessed in each content area,

and more

Learn More

# Professional Development

No matter what your level of experience, we offer webinars and other training to help you keep your skills and knowledge current.

Learn More

# Teaching Resources



#### **Educator Guides**

These educator resources provide an overview of GED<sup>®</sup> test content, recommended teaching strategies, and what adult education programs need to know.

Educator Handbook View in Spanish

Test Taker Brochure View in Spanish

Student Handbook

The GED Playbook

Learning Styles eBook

Digital Upskilling Pathways



#### Skills Students Need to Pass

Also known as Performance Level Descriptors or PLDs, see exactly what skills students need to demonstrate to attain each score level.

Learn More



#### High Impact Indicators

Skills are not all created equal! Improving certain skills can help students improve in other areas. These resources provide detailed guidance on how you can best help improve student performance.

High Impact Indicators View in Spanish

Relationship Across Content Areas

View in Spanish



#### How-to-Guides for Supporting Students

Print-ready guides that provide step-by-step instructions complete with screenshots.

Learn More



#### Essential Resources for Math Instruction

Research shows that students struggle with non-calculator items on the GED Math test. Use these resources to target your instruction and improve student performance.

Calculator-Prohibited Indicators View in Spanish

<u>Tips for Calculator-Prohibited Section</u> <u>View in Spanish</u>

Tips for Attaining High School Equivalency View in Spanish



# **Educator Guides**



#### **Educator Guides**

These educator resources provide an overview of GED® test content, recommended teaching strategies, and what adult education programs need to know.

Educator Handbook View in Spanish

Test Taker Brochure View in Spanish

Student Handbook

The GED Playbook

Learning Styles eBook



#### Skills Students Need to Pass

Also known as Performance Level Descriptors or PLDs, see exactly what skills students need to demonstrate to attain each score level.

Learn More



#### **High Impact Indicators**

Skills are not all created equal! Improving certain skills can help students improve in other areas. These resources provide detailed guidance on how you can best help improve student performance.

High Impact Indicators View in Spanish

Relationship Across Content Areas

View in Spanish



#### How-to-Guides for Supporting Students

Print-ready guides that provide step-by-step instructions complete with screenshots.

Learn More



#### Essential Resources for Math Instruction

Research shows that students struggle with non-calculator items on the GED Math test. Use these resources to target your instruction and improve student performance.

Calculator-Prohibited Indicators View in Spanish

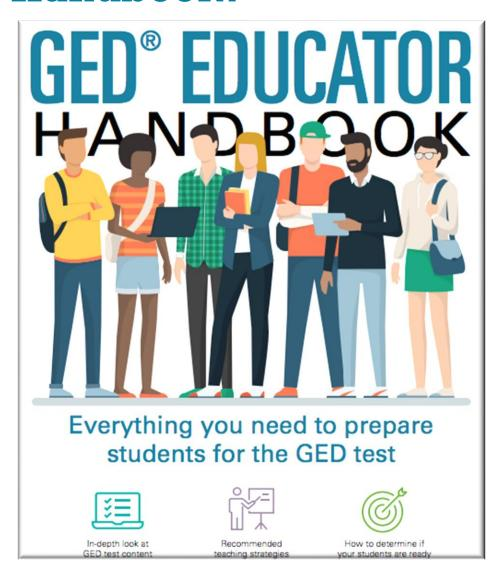
Tips for Attaining High School Equivalency View in Spanish



# **Educator Handbook!**

Get an overview of GED® test content and recommended teaching strategies.

In other words: Start here!



Download at GED.com/educator\_handbook



# New Educator Checklist!

- Our "New Educator Checklist" is located right inside the new Educator Handbook
- This is designed to help new teachers focus on the most important resources to get them up to speed on being a GED instructor

#### New Educator Checklist


If you are new to teaching the GED test, here's a checklist to help you get started.

- First, familiarize yourself with some of the basics of the test and make sure you are receiving our latest updates.
  - Sign up for our monthly newsletter, In Session, to get test updates, helpful resources and program news.
  - Look through our <u>student study guides</u>. These provide an overview of the skills being tested and include sample problems for each skill.
- Once you know the basics, now it is time to better understand the student experience in GED.com.
  - Feel free to create your own account in GED.com so you understand what your students will go through (please list your last name as "Candidate" so we know you are an instructor).
  - Take the <u>free practice test</u> so you understand the format of the test and the different types of questions.
  - Finally, consider taking a <u>GED Ready</u>® test, the official GED practice test. This is half the length of the GED test and is highly predictive of how students will perform on the actual test.
    - Make sure you review your detailed score report. This is the report that tells students the areas they need to work on to score higher on the test.
    - Notice that they can select their study materials from the dropdown box to create a customized study plan.
- After becoming familiar with the student journey, it's time to apply for GED
   Manager, a free tool designed for adult educators where you can see your students' scores and score reports.
  - Apply for access via the <u>Educators</u> section of GED.com. Each state has different rules on who can gain access.
  - Once you get access, watch our training on how to effectively use the tool.


Explore these additional tools and resources to help you prepare your students.



## **New Resources!**



GED Playbook 2022-08 1937a FINAL.pdf



Student Handbook ED1 F INAL-1.pdf (ged.com)



GED-Learning-style-E-Book.pdf



# From the Student's GED.com account

From the "Study" tab

Prior to taking the assessment



After taking the assessment

# Study materials for visual learners like you

As a visual learner you can set yourself up for success by studying materials with pictures and graphs to commit concepts to your visual memory.

See your assessment results



# From the Student's GED.com account

#### 7 Learning Preferences



#### Visual (spatial)

Someone who prefers using photographs or pictures. When tasks and information are presented visually, these individuals use their visual memory to learn.



#### Kinesthetic (physical)

Someone who prefers using their body, hands and sense of touch. For these individuals, learning happens when they physically carry out an activity.



#### Auditory (musical)

Someone who learns using sound and music. These individuals prefer to hear something in order to learn, and commit it to memory by saying it out loud.



#### Interpersonal (social)

Someone who prefers to learn in groups or with other people, both verbally and non-verbally. These individuals are both good listeners and communicators.



#### Intrapersonal (solitary)

Someone who prefers to work alone and focusses best without the distraction of others. These individuals learn best when working through concepts independently.



#### Verbal (linguistic)

Someone who prefers using words, both in speech and writing. Learning methods for these individuals include mnemonics and repeating back what what they have learnt.



#### Logical (mathematical)

Someone who prefers using logic, reasoning and systems to learn. These individuals easily recognize patterns and connect concepts, and prefer structure and logic when absorbing information.



# From the Student's GED.com account



Your Learning Preference is

#### Visual (spatial)

As a visual learner you learn best when exploring concepts visually using pictures, spatial arrangement, colors, and drawings to describe or associate concepts. You will benefit from incorporating text with images and colors wherever possible.

#### Tips for you to study and learn new information quickly:

- · Use video or live lessons showing a teacher work through concepts on a whiteboard
- · Use a whiteboard or post-it notes in your study room to trigger visual memory queues
- · Color-code your notes to create visual links between concepts
- · Choose study materials that utilize photos, drawings, diagrams, graphs, and maps



# **GED** Manager

First Name: Li

Middle Name:

Last Name: Candidate

Email: liz66801@gmail.com Mailing Address: 280 S Russell St

Fallon NV 89406 USA

County: Churchill VUE ID: 261609802

Kibo Customer ID: 605824

GED ID: 20180813-9113-9468

Link to historical record:

Fictitious Student: Yes

Phone Number: 913-283-0121

Age: 37

Date of Birth: 01/01/1986

Testing Jurisdiction: NV In Options Program: No

GED Test Prep Center: NV JobConnect

Learning Preference: Visual (spatial)

Last Updated: 05/16/2023 11:44:05 AM

Last Login: 07/26/2023 03:21:56 PM

Browser Language: English Language at home: English

#### 7 Learning Preferences

#### Visual (spatial)

Someone who prefers using photographs or pictures. When tasks and information are presented visually, these individuals use their visual memory to learn.

#### Interpersonal (social)

Someone who prefers to learn in groups or with other people, both verbally and non-verbally. These individuals are both good listeners and communicators.

#### Logical (mathematical)

Someone who prefers using logic, reasoning and systems to learn. These individuals easily recognize patterns and connect concepts, and prefer structure and logic when absorbing information.

#### Kinesthetic (physical)

Someone who prefers using their body, hands and sense of touch. For these individuals, learning happens when they physically carry out an activity.

#### Intrapersonal (solitary)

Someone who prefers to work alone and focusses best without the distraction of others. These individuals learn best when working through concepts independently.

#### Auditory (musical)

Someone who learns using sound and music. These individuals prefer to hear something in order to learn, and commit it to memory by saying it out loud.

#### Verbal (linguistic)

Someone who prefers using words, both in speech and writing. Learning methods for these individuals include mnemonics and repeating back what what they have learnt.



# Skills Students Need to Pass



#### **Educator Guides**

These educator resources provide an overview of GED<sup>®</sup> test content, recommended teaching strategies, and what adult education programs need to know.

Educator Handbook View in Spanish

Test Taker Brochure View in Spanish

Student Handbook

The GED Playbook

Learning Styles eBook

Digital Upskilling Pathways



#### Skills Students Need to Pass

Also known as Performance Level Descriptors or PLDs, see exactly what skills students need to demonstrate to attain each score level.

Learn More



#### High Impact Indicators

Skills are not all created equal! Improving certain skills can help students improve in other areas. These resources provide detailed guidance on how you can best help improve student performance.

High Impact Indicators View in Spanish

Relationship Across Content Areas

View in Spanish



#### How-to-Guides for Supporting Students

Print-ready guides that provide step-by-step instructions complete with screenshots.

Learn More



#### Essential Resources for Math Instruction

Research shows that students struggle with non-calculator items on the GED Math test. Use these resources to target your instruction and improve student performance.

Calculator-Prohibited Indicators View in Spanish

Tips for Attaining High School Equivalency View in Spanish



# **Skills Students Need to Pass**

Also known as Performance Level Descriptors or PLDs, see exactly what skills students need to demonstrate to attain each score level



#### Skills Students Need to Pass

Also known as Performance Level Descriptors or PLDs, see exactly what skills students need to demonstrate to attain each score level.

Learn more

- Four Performance Levels
  - Below Passing
  - HSE
  - GED<sup>®</sup> College Ready
  - GED<sup>®</sup> College Ready + Credit
- What skills are demonstrated at each level
- What skills need development to advance to the next level



# **Performance Level Descriptors**

### GED® Test: Mathematical Reasoning Performance Level Descriptors What Your Score Means: Level 2 — Pass/High School Equivalency

Test-takers who score at this level typically have a **satisfactory** proficiency in demonstrating skills in the following categories: number sense and computation, geometric measurement, data analysis and statistics, and algebraic expressions and functions.

Test-takers are generally able to demonstrate knowledge of and ability with the skills identified in the Below Passing level at a satisfactory level as well as the following skills:

#### **Quantitative Problem Solving with Rational Numbers**

- Order fractions and decimals, including on a number line
- · Apply number properties involving multiples and factors at a satisfactory level
- Simplify numerical expressions with rational exponents at a satisfactory level
- Identify absolute value of a rational number as its distance from 0 on the number line and determine the distance between two rational numbers on the number line, at a satisfactory level
- Perform computations with rational numbers
- Compute numerical expressions with squares and square roots of positive, rational numbers at a satisfactory level
- Compute numerical expressions with cubes and cube roots of positive, rational numbers
- Determine when a numerical expression is undefined at a satisfactory level
- Solve real-world problems using rational numbers at a satisfactory level
- Compute unit rates at a satisfactory level
- Use scale factors to determine the magnitude of a size change, and convert between actual drawings and scale drawings
- Solve arithmetic and real-world problems involving ratios and proportions a satisfactory level
- · Solve multi-step arithmetic and real-world problems involving percents

#### **Quantitative Problem Solving in Measurement**

- Compute the area and perimeter of triangles and rectangles at a satisfactory level
- Determine side lengths of triangles and rectangles when given area or perimeter at a satisfactory level
- · Compute the area and circumference of circles



# High Impact Indicators



#### **Educator Guides**

These educator resources provide an overview of GED<sup>®</sup> test content, recommended teaching strategies, and what adult education programs need to know.

Educator Handbook View in Spanish

Test Taker Brochure View in Spanish

Student Handbook

The GED Playbook

Learning Styles eBook

Digital Upskilling Pathways



#### Skills Students Need to Pass

Also known as Performance Level Descriptors or PLDs, see exactly what skills students need to demonstrate to attain each score level.

Learn More



#### **High Impact Indicators**

Skills are not all created equal! Improving certain skills can help students improve in other areas. These resources provide detailed guidance on how you can best help improve student performance.

High Impact Indicators View in Spanish

Relationship Across Content Areas

View in Spanish



#### How-to-Guides for Supporting Students

Print-ready guides that provide step-by-step instructions complete with screenshots.

Learn More



#### Essential Resources for Math Instruction

Research shows that students struggle with non-calculator items on the GED Math test. Use these resources to target your instruction and improve student performance.

Calculator-Prohibited Indicators View in Spanish

Tips for Attaining High School Equivalency View in Spanish



# **High Impact Indicators**



#### **High Impact Indicators**

Skills are not all created equal! Improving certain skills can help students improve in other areas. These resources provide detailed guidance on how you can best help improve student performance.

High Impact Indicators View in Spanish

# Not all skills are created equal!

Improving certain skills can help students improve in other areas. These resources provide detailed guidance on how you can best help improve student performance.

#### RLA

Order sequences of events in texts

#### High Impact Indicators

Example:
Order
sequences of
events in texts

#### **Social Studies**

Identify the chronological structure of a historical narrative and sequence steps in a process

#### **Science**

Reason from data or evidence to a conclusion

#### **Mathematics**

Search for and recognize entry point for solving a problem and plan a solution pathway



# Essential Resources for Math Instruction



#### **Educator Guides**

These educator resources provide an overview of GED<sup>®</sup> test content, recommended teaching strategies, and what adult education programs need to know.

Educator Handbook View in Spanish

Test Taker Brochure View in Spanish

Student Handbook

The GED Playbook

Learning Styles eBook

Digital Upskilling Pathways



#### Skills Students Need to Pass

Also known as Performance Level Descriptors or PLDs, see exactly what skills students need to demonstrate to attain each score level.

Learn More



#### **High Impact Indicators**

Skills are not all created equal! Improving certain skills can help students improve in other areas. These resources provide detailed guidance on how you can best help improve student performance.

High Impact Indicators View in Spanish

Relationship Across Content Areas

View in Spanish



# How-to-Guides for Supporting Students

Print-ready guides that provide step-by-step instructions complete with screenshots.

Learn More



#### Essential Resources for Math Instruction

Research shows that students struggle with non-calculator items on the GED Math test. Use these resources to target your instruction and improve student performance.

Calculator-Prohibited Indicators View in Spanish

Tips for Calculator-Prohibited Section View in Spanish

Tips for Attaining High School Equivalency View in Spanish



# **How to Guides for Supporting Students**

# Testing Guidance for Educators



Creating Accounts

How to Schedule Tests

How to Apply for Accommodations

Passers Report for Adult Educators

Manage Student Tab

Student Activity Report

Printing Bulk Score Reports

Manage GED Prep Connect Enrollment

Ordering Free Materials from Print Hub

# Transcript & Diploma Guidance for GED Credentialing™



(Please note that documents listed can only assist testers in states whose documents are issued by GED Credentialing™)

Ordering Transcripts & Diplomas (For US testers who took GED test prior to Jan. 1, 2014)

Ordering Transcripts & Diplomas (For US testers who took GED test after Jan. 1, 2014)

<u>Accessing Transcripts or Diplomas (For students & non-registered Third Parties)</u>

Where is my Document?



# Essential Resources for Math Instruction



#### **Educator Guides**

These educator resources provide an overview of GED<sup>®</sup> test content, recommended teaching strategies, and what adult education programs need to know.

Educator Handbook View in Spanish

Test Taker Brochure View in Spanish

Student Handbook

The GED Playbook

Learning Styles eBook

Digital Upskilling Pathways



#### Skills Students Need to Pass

Also known as Performance Level Descriptors or PLDs, see exactly what skills students need to demonstrate to attain each score level.

Learn More



#### **High Impact Indicators**

Skills are not all created equal! Improving certain skills can help students improve in other areas. These resources provide detailed guidance on how you can best help improve student performance.

High Impact Indicators View in Spanish

Relationship Across Content Areas

View in Spanish



#### How-to-Guides for Supporting Students

Print-ready guides that provide step-by-step instructions complete with screenshots.

Learn More



#### Essential Resources for Math Instruction

Research shows that students struggle with non-calculator items on the GED Math test. Use these resources to target your instruction and improve student performance.

Calculator-Prohibited Indicators View in Spanish

Tips for Calculator-Prohibited Section View in Spanish

Tips for Attaining High School Equivalency View in Spanish



## **Essential Resources for Math Instruction**



#### Essential Resources for Math Instruction

Research shows that students struggle with non-calculator items on the GED Math test. Use these resources to target your instruction and improve student performance.

Calculator-Prohibited Indicators View in Spanish

Tips for Calculator-Prohibited Section View in Spanish

Tips for Attaining High School Equivalency View in Spanish

Research show that students struggle with non-calculator items on the GED Math test. Use these resources to target your instruction and improve student performance.



### **Assessment Guide for Educators**

### Assessment Guide for Educators

This resource takes a deep dive into what's assessed in the four content areas, question types, scoring, and more. You can download the entire Guide below, or you can choose to download the individual content areas.

- Complete Assessment Guide for Educators
- Assessment Guide Introduction



The Complete
 Assessment
 Guide is 230
 pages



Assessment Guide -Mathematical Reasoning

View Now



Assessment Guide -Social Studies

View Now



Assessment Guide -Reasoning Through Language Arts

View Now



Assessment Guide -Science

View Now

 It's also broken down into each subject (40-60+ pages each)



## **Assessment Guides for each subject**

**Assessment Guide for Educators: Mathematical Reasoning** 

#### **Table of Contents**

Note on the March 2010 Edition13						
Chapter 1: Assessment Targets						
Assessment Targets for Mathematics20						
Mathematical Practices	22					
Chapter 2: Item Types & Layouts						
Item Types in Mathematics	29					
Multiple choice (MC)	30					
Fill-in-the-blank (FIB)	30					
Drop-down	30					
Hot spot	30					
Drag-and-drop	30					
Item Layouts in Mathematics	32					
Multiple Choice Item and a Passage	32					
Fill-in-the-blank Item	33					
Drop-down Item	34					
Hot Spot Item.	35					
Drag-and-drop Item	36					

Note on the March 2016 Edition

Below Passing Level	38
Pass/High School Equivalency	42
GED® College Ready	47
GED® College Ready + Credit	49
Appendix A	
The GED® Test - Mathematical Reasonin Comparison Between the 2002 test an test	d the Current
Comparison Between the 2002 test are test	nd the Current 50
Comparison Between the 2002 test are test	nd the Current50 soning
Comparison Between the 2002 test are test	nd the Current50 soning

**Glossary of Key Terms for the Mathematical** 

Reasoning Test .....

Appendix D



# Professional Development

Tuesdays for Teachers Series
Join Live or view from the
archives



# Professional Development

No matter what your level of experience, we offer webinars and other training to help you keep your skills and knowledge current.



Learn More

## **Professional Development**

« Back to GED Home

Q Search

English - US V

**GED Manager** 



GED Overview

Educators

Student Programs

Administrators

Corrections

Accommodations

News

Teaching the GED® Test

Free Classroom Materials

**Teaching Resources** 

**Professional Development** 

**Prep Products** 

**Adult Education Program Toolkit** 

**GED Direct™** 

GED Manager™

GED TestPrepped™ Coaching Program Course



### Free Classroom Materials

We've developed a wealth of free resources to help your students pass the GED® test. Whether you are looking for tutorials, reference sheets, scoring tools, or videos to use in the classroom, you'll find it here.

Learn More

### Teaching Resources

Use these resources to guide your GED instruction. You can get detailed information on the skills students need to demonstrate to pass, what is being assessed in each content area, and more.

Learn More

### Professional Development

No matter what your level of experience, we offer webinars and other training to help you keep your skills and knowledge current.

Learn More

### **Tuesdays for Teachers Series**

Tuesdays for Teachers is a free professional development series designed for educators. This bi-monthly series will take a deeper dive into classroom strategies and techniques for the GED test.

Registration for each session opens approximately two weeks before the session date. To be notified when registration opens, please sign up for the <u>In Session</u> educator newsletter by clicking the link at the bottom of this page.

# This One's for You! GED 101 and GED and Me!

Watch Now

PPT

Science Tools and Processes Handout

Download Certificate

Little Things you can do to Make a Big Impact on Math AND How to Break the Cycle of Students who score between 140 and 144

Workbook Materials
PPT
Download Certificate

### Close Reading and GED Tech Apprenticeship Update

Watch Now

Download Certificate

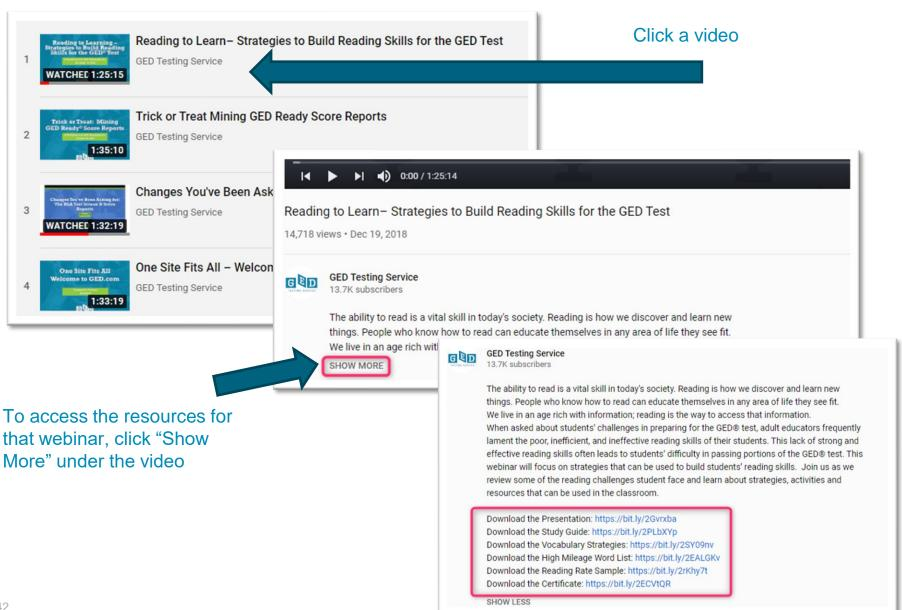
### Need More?

Tuesdays for Teachers is a free professional development webinar series designed for GED® educators. This webinar series takes a deeper dive into classroom strategies and techniques for the GED® test.

**WATCH MORE VIDEOS HERE** 



### GEDTS's You Tube Channel



### In Session Educator Newsletter

### Stay up-to-date by subscribing

At the bottom of each of the pages is an opportunity to sign up for the In Session Educator Newsletter – please take the opportunity to sign up and stay informed on the latest news, resources, pricing specials, etc.

### In Session Educator Newsletter

SIGN UP TO GET THE LATEST NEWS AND RESOURCES.

GED® Testing Service LLC. | GED® Official Website











G+

About Us

Newsroom

Terms and Conditions

Contact Us

GEDWorks™

Privacy and Cookies

FAQs

Accessibility Statement

Copyright © 2018 GED® Testing Service LLC. All Rights Reserved.



# Additional Resources

Prep Products – see what publishers are aligned with the GED tests

Promote Your Program – resources to help you promote your program





### **Prep Products**

Find GED-aligned study materials from these leading publishers, all of which have been vetted by GED professionals.

Learn More



### **Promote Your Program**

We have a wealth of ideas and free marketing materials to help promote the GED program in your adult education center. Find everything you need to recruit students and get them started on a path to a better future.

Learn More

# Check out the additional features for Educators!

GED Overview Educators Student Programs Administrators Corrections Accommodations News

Teaching the GED® Test

Free Classroom Materials

Teaching Resources



Professional Development

**Prep Products** 

**Adult Education Program Toolkit** 

GED Direct™

GED Manager™

GED TestPrepped™ Coaching Program Course



### Free Classroom Materials

We've developed a wealth of free resources to help your students pass the GED® test. Whether you are looking for tutorials, reference sheets, scoring tools, or videos to use in the classroom, you'll find it here.

Learn More

### Teaching Resources

Use these resources to guide your GED instruction. You can get detailed information on the skills students need to demonstrate to pass, what is being assessed in each content area, and more.

Learn More



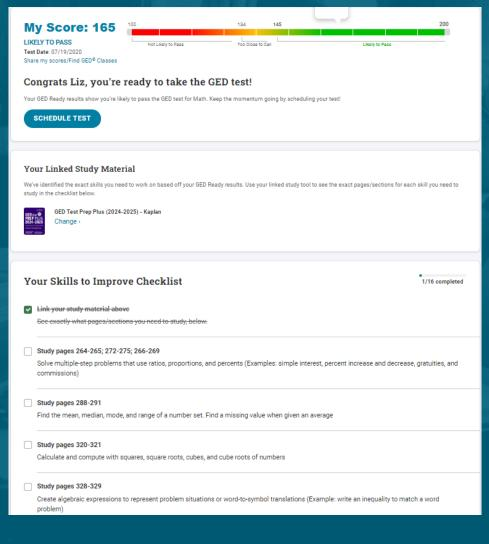
### Professional Development

No matter what your level of experience, we offer webinars and other training to help you keep your skills and knowledge current.

Learn More

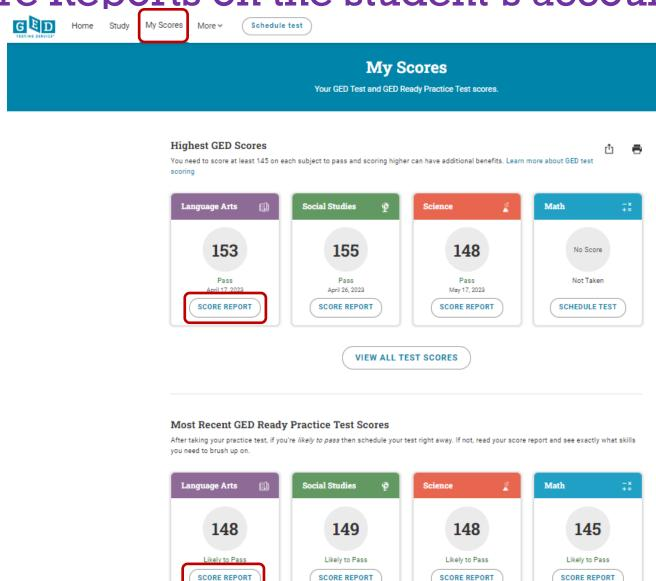
# Student Accounts Score Reports

Accessing Student's Score Reports through their account Creating individualized study guides



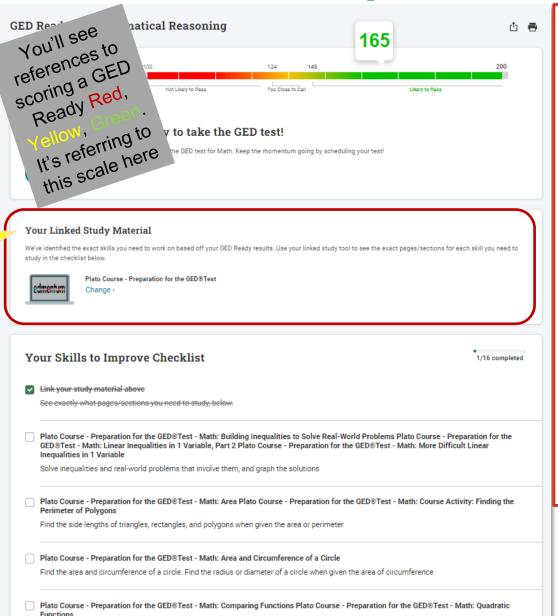


### Score Reports on the student's account





## Individualized Study Guides



Creating a customized study guide allows students to know exactly what to study. They feel like they are not "wasting time". This accelerates the process and helps them stay engaged. **NOTE:** I had students take a "pre-GED Ready" and asked them to **NOT** guess (leave it blank if they don't know the answer). This gives them an accurate study guide. If they guess on the first one and get it right, then it doesn't show up on the study guide. They won't study that skill and they might miss it on the official test.



# GED Manager – Very High-level overview

If you want a little deeper dive into GED Manager attend the session tomorrow at 10:45 to learn more





# Student Authorized View

Getting Started







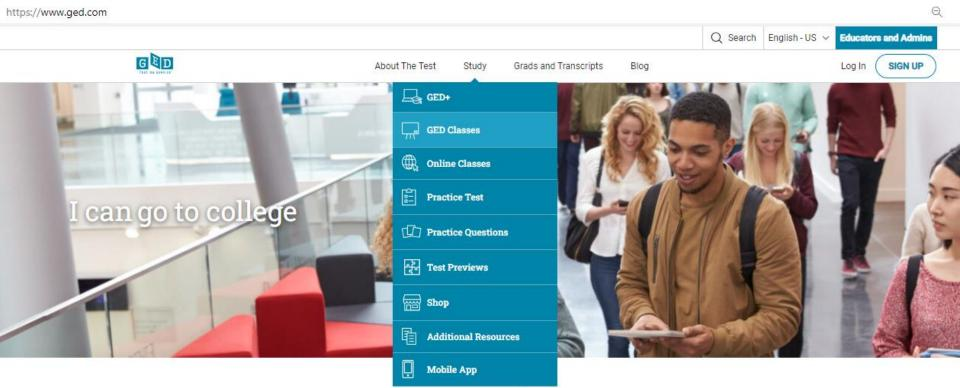
### Student Authorized View

# Is dependent on having your prep site listed in the Class Finder

- GED Manager Student search, Prep Connect & GED Direct are all reliant on a test taker selecting your program
- Students must select your program and give us permission to share their scores with you so you will:
  - see students in GED Manager (Student Search)
  - access student's score reports and create individualized study guides
  - create reports
  - be notified via Prep Connect that someone is interested in classes with your program
  - use GED Direct to assign tests (GED Ready official practice tests and the official GED Exams) directly to students (no voucher codes!)
- It's imperative you provide all your site locations and keep them updated If you don't see your prep program listed, email me and I'll get permission from the State office to list it



# Class Finder GED.com, Study, GED Classes



Welcome to the home of the GED® test, your official online resource to prepare for and earn your high school equivalency diploma.

SIGN UP FOR YOUR FREE ACCOUNT



### Find In-Person GED Classes Near You

To quickly find GED test prep centers and in-person classes conveniently located near you, just enter your city, state, or zip code.

Open a free GED account to get access to:

- · GED test prep center contact information
- · Free study materials
- · GED preparation classes
- · GED testing details

There are over 6,000 GED prep centers worldwide. Search for locations near you.

Enter city and state or ZIP Code

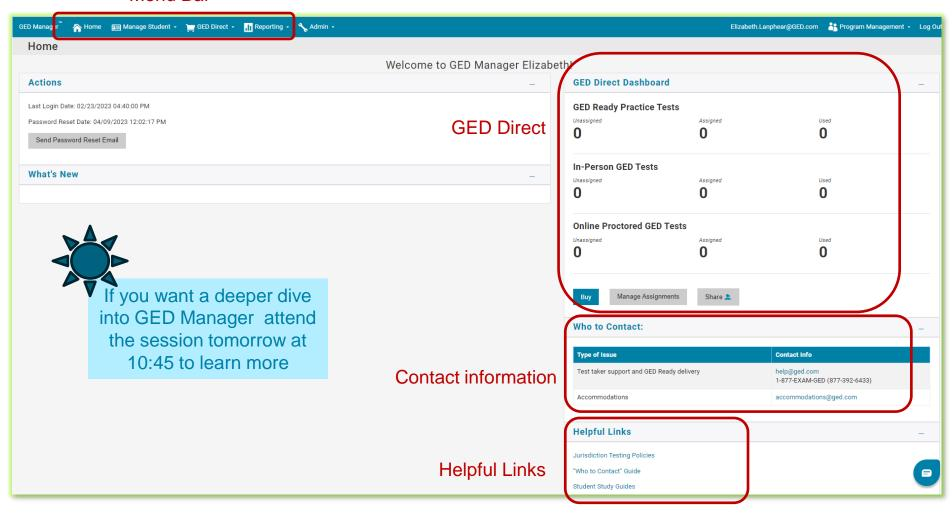
SEARCH

If you don't see your prep program listed, email me and I'll get permission from the State office to list it



## Adult Educator's GED Manager home page

#### Menu Bar

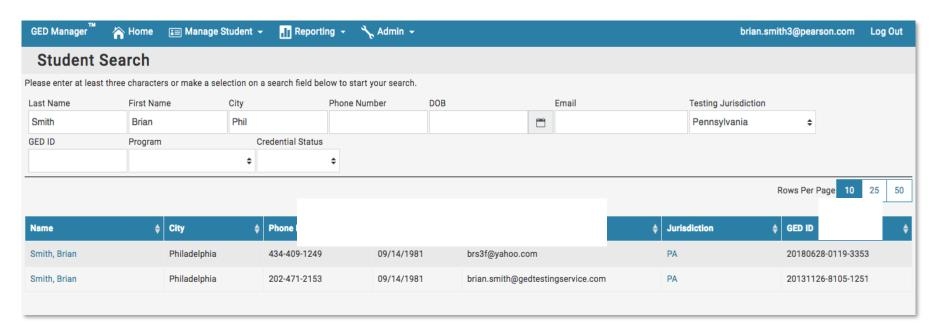




## Manage Student → Student Search



- You can look up one student at a time if you need to find specific information
- When you click on the student's name, you find out additional details about his/her activity, including test scores and demographic information





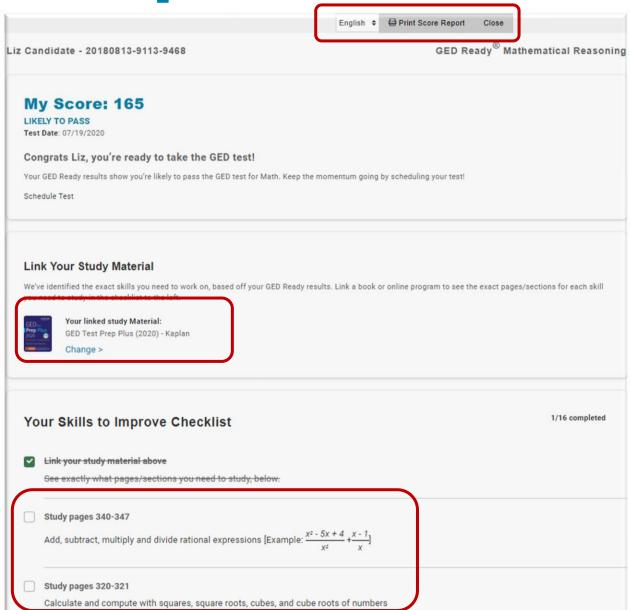
## Student scores and score reports

Click on "Hide GED Ready" to toggle (hide/unhide) Results Credentialed: No Hide GED Ready Credential Date: Highest Total Score: 0 **Test Date Test Center** Subject Form Score Status Language Issues GED Ready® 09/24/2014 LA\_RA 200 Likely to Pass ENU Reasoning GED Ready® 05/27/2014 MA\_RA 158 Likely to Pass ENU Math GED Ready® 05/19/2014 SC\_RA 175 M Likely to Pass ENU Science 01/02/2014 66263 - DC OSSE GED Testing and Verifications **GED Social Studies** 151 Pass ENU 01/02/2014 66263 - DC OSSE GED Testing and Verifications **GED Math** 144 Below Passing ENU GED Ready® Likely to Pass 12/10/2013 SS\_RA 181 ENU Social Studies

Links to the detailed score report



## Score reports



As a student checks off their progress, you will see it reflected here in real time



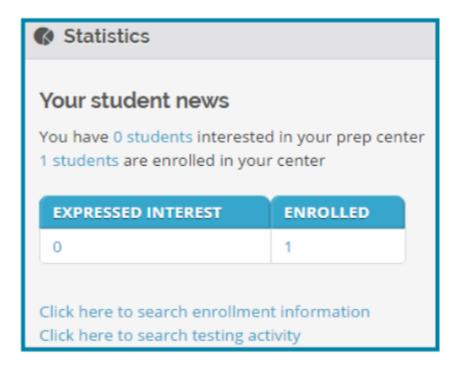


Enabling Adult Ed Staff to Connect with potential students

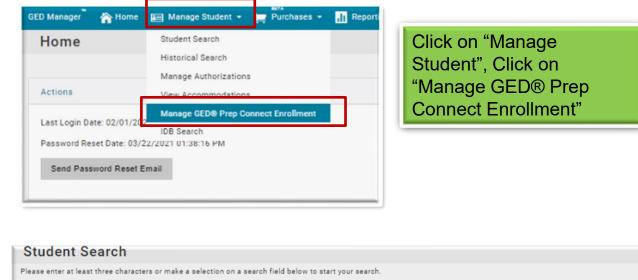


# GED Manager™ Update – Home Page

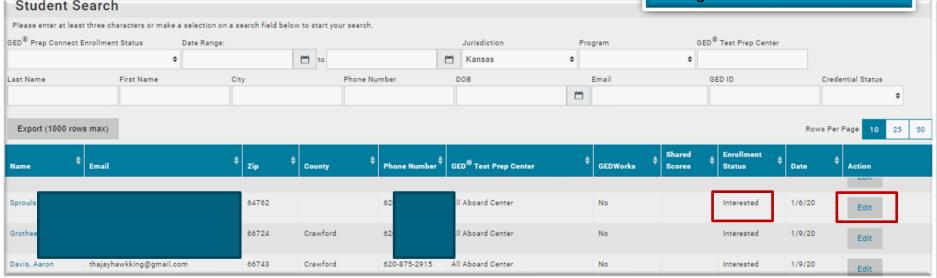
Now you will see this page each time you log in to GED Manager™





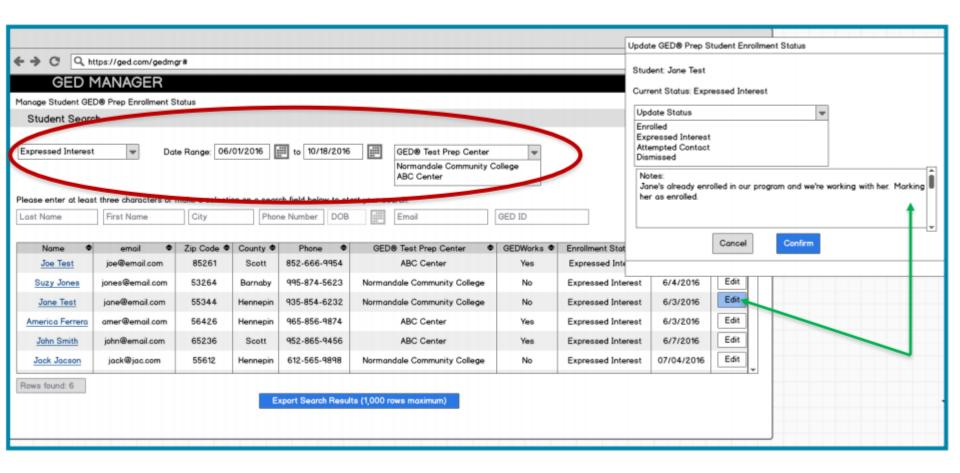


Students who select your program will be displayed as "Interested" until you change their status. Click "Edit" to change their status





# **Updating Student Enrollment Status**





# Contacted Students – Hover over icon to view previous comments

NAME \$	EMAIL #	ZIP \$	COUNTY	PHONE NUMBER	GED® TEST PREP CENTER	GEDWORKS	ENROLLMENT STATUS	DATE \$	ACTION
Educator, Wanta	wantabe@prep.com	55372		623-514- 5555	Shakopee ABE	No	Contacted	10/10/16	Edit
NoABE, GEDworks	gedworks@abe.com	55372		632-565- 2222	Shakopee ABE	Yes	Contacted <b>L</b>	10/10/16	Edit
Matheson, Minnie	mn@adulted.com	55344		612-356- 2444	Shakopee ABE	No	Contacted	10/11/16	Edit
Tester, 500911 10/11/16	PrepConnectReportTes20161011e1f-b247-f43e173a4aff@ged.com	90210		303-001- 4717	Beverly Hills Adult School	No	Contacted <b>L</b>	10/11/16	Edit
Tester, 472712 10/11/16	PrepConnectReportTes20161011bc3-bc13- 9c160247d427@ged.com	90210		304-480- 9506	Beverly Hills Adult School	No	Contacted <b>L</b>	10/11/16	Edit
Validation, FName	AddressValidationPop2016101052f-89fb- ca1595c3e43d@gmail.com	55437	Hennepin	321-432- 5434	Shakopee ABE	No	Contacted <b>L</b>	10/11/16	Edit
Tester, 052307 10/11/16	PrepConnectReportTes20161011171-8058- 1e49ce21c39e@ged.com	90210		303-377- 9718	Shakopee ABE	Yes	Contacted <b>li</b>	10/11/16	Edit



## Tips for outreach to interested students

- Successful programs have teachers or office staff assigned to monitor GED Prep Connect enrollment and reach out to Interested students
- Make sure you update the status of the students in your program
- Do not be afraid to call or email students they shared their contact information for a reason!
- Consider using Remind.com to streamline outreach



# Example of text message outreach via Remind.com

MARCH 2, 2017

Clayton (

II joined NEISD GED(R) WAITING LIST.

Hello. MyGED.com provided your name and contact information. I am eager to help you get started with earning your High School Equivalency. Open Enrollment class is available at 2614 Walzem Road. Please reply here if you have any questions. You should also visit our website: neisd.net/community

Delivered <

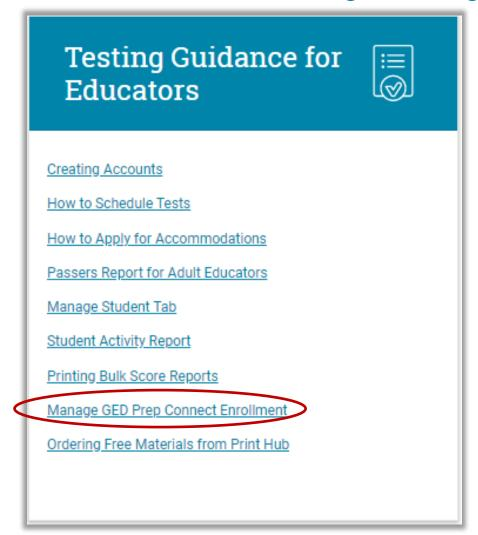




# Further information/guidance, How to Guides

https://ged.com/educators\_admins/teaching/teaching\_resources

/how\_to\_guides/





# If you want a little deeper dive into GED Manager:

Attend the session tomorrow at 10:45

And/Or

 Set up time to do a MS
 Teams call with me







# Thank You!

Liz Lanphear 913-283-0121

Elizabeth.lanphear@ged.com

Communicate with GED Testing Service:

help@ged.com

